


# International Passenger & Cargo Transfer Flexibility

#### TOM VINCENT

VICE-PRESIDENT @ PRIME AIR CORP



## Puerto Rico Air Import & Export

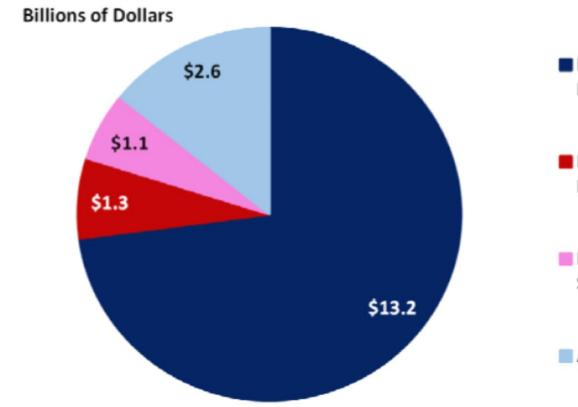
Top Manufacturing Exports Puerto Rico vs Other States Pharma Export

Benefits for Manufacturers & Other Transport Industry

Current Airline Industry Environment

**Opportunities in Adversity** 

Added Benefits



Total Puerto Rico Exports by Trade Dollar Value, 2018: \$15.9 billion

Source: U.S. Census Bureau. Foreign Trade Statistics.

Pharmaceutical and Medicine Manufacturing

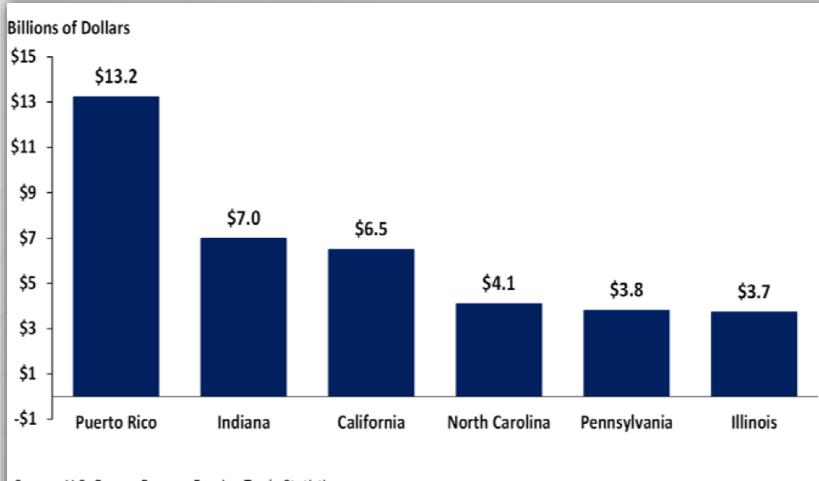
Basic Chemical Manufacturing

Medical Equipment and Supplies Manufacturing

All Other Manufacturing

# Top P.R. Exports

\*PR led US exports of Pharma & Medicine Mfg. in 2018. 22% of total US exports.\*



PR Pharma Exports vs Other US Jurisdictions

Source: U.S. Census Bureau, Foreign Trade Statistics.

Pharma Currently Represents 73% of all PR Air Cargo



# Benefits for Manufacturing Sector


#### Inbound / Outbound Air Cargo

- Efficiency in direct lanes to / from foreign markets
- Expanded import /export capacity
- Increased Flight Frequency
- Less connection risks
- Increase in Origin Destination Direct Flights
- Reduction in Cargo Handling
- Costs Reduction
- Market Competition
- Supply Chain Efficiencies
- Increase Competitiveness of Manufacturing Sector in PR

### Air Cargo Ecosystem & Benefits

- Airlines Increased Interline Cargo Transfers
- Airport Operators Landing & Parking Fees
- Ground Handling Ops –
  Loading & Unloading Aircraft
- Aircraft Fuel Sales Increase in fuel sales
- Aircraft Servicing
- Freight Forwarders Growth
- Customs Brokerage Growth
- Aviation Technical Schools
- Airport Infrastructure Expansion
- Jobs Expansion





# Added Value to the Transportation Ecosystem

#### Inbound / Outbound Air Cargo

- Direct lanes to / from foreign markets
- Expanded import /export capacity
- Increased Flight Frequency
- Less connection risks
- Reduction in Cargo Handling
- Costs Reduction

### Current Airline Industry Environment

- Significant Economic Losses
- Lowest Scheduled Flights in Years
- Fleet Reductions (747 & A380)
- Passenger Demand Contraction
- Future Uncertainty
- Business Models Under Revision



## **Opportunities In Adversity**

### Airline Efficiencies

Example of flight EU to SA vs EU to SA connecting via PR

- A trip between Frankfurt & Santiago or Buenos Aires (PR is halfway between origin and destination)
- Hauling less fuel allows for a higher cargo payload on each segment
- New direct flights will open new markets import & export